## \_\_ DP Intro \_\_\_\_

"Those who cannot remember the past are doomed to repeat it." - George Santayana, The Life of Reason, Book I: Introduction and Reason in Common Sense (1905)

What is Dynamic Programming?

- Dynamic Programming is basically "Divide and Conquer" with memorization
- Basic Trick is: Don't solve the same problem more than once!

Today's Outline \_\_\_\_\_ — Fibonacci Example ——

Consider the following procedure for computing the n-th Fibonacci number:

```
Fib(n){
    if (n<2)
        return n;
    else
        return Fib(n-1) + Fib(n-2);
}</pre>
```

CS 361, Lecture 25

Jared Saia University of New Mexico

• Intro Dynamic Programming

• String Alignment

1

2

Analysis \_\_\_\_\_

## \_\_\_ Aside II \_\_\_\_

- Q: What is the runtime of Fib?
- A: Except for recursive calls, the entire algorithm takes a constant number of steps. If T(n) is the run time of the algorithm on input n, then we can say that:
  - T(0) = T(1) = 1, T(n) = T(n-2) + T(n-1) + 1
- It's easy to show by induction that  $T(n) = 2F_{n+1} 1$ . This is very bad!

• If we solve for constants, we get that:

 $T(0) = 1 = c_1 + c_2 + c_3$   $T(1) = 1 = c_1\phi + c_2\hat{\phi} + c_3$  $T(2) = 3 = c_1\phi^2 + c_2\hat{\phi}^2 + c_3$ 

Solving this system of linear equations (using Gaussian elimination) gives:

$$c_1 = 1 + \frac{1}{\sqrt{5}}, \quad c_2 = 1 - \frac{1}{\sqrt{5}}, \quad c_3 = -1,$$



- Q: How can we solve T(n) exactly?
- A: We solved this recurrence using annihilaotrs in the last lecture to get  $T(n) = c_1\phi^n + c_2\hat{\phi}^n + c_31^n$  where  $\phi = \frac{1+\sqrt{5}}{2}$  and  $\hat{\phi} = \frac{1-\sqrt{5}}{2}$ .

• So our final solution is

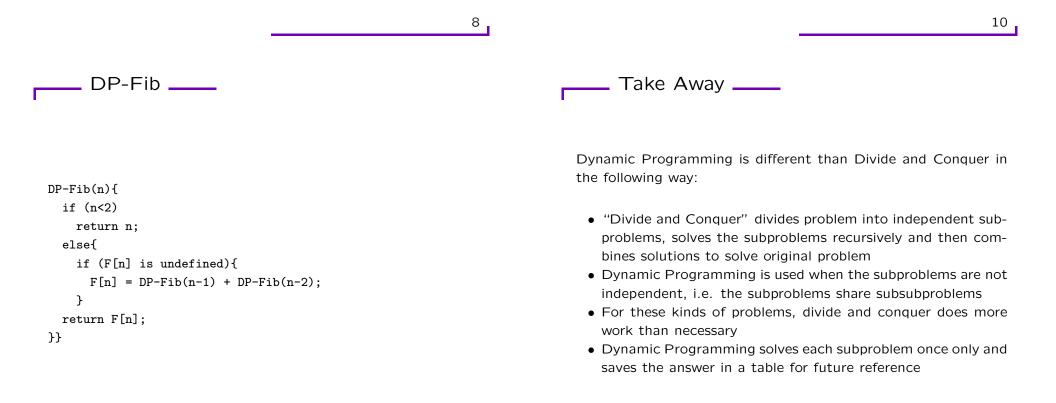
$$T(n) = \left(1 + \frac{1}{\sqrt{5}}\right)\phi^n + \left(1 - \frac{1}{\sqrt{5}}\right)\hat{\phi}^n - 1 = \Theta(\phi^n).$$

## The Problem \_\_\_\_\_

## \_\_\_ Analysis \_\_\_\_

- The reason Fib is so slow is that it computes the same Fibonacci numbers over and over
- In general, there are  $F_{k-1}$  recursive calls to Fib(n-k)
- We can greatly speed up the algorithm by writing down the results of the recursive calls and looking them up if needed

- For every value of x between 1 and n, DP-Fib(x) is called exactly one time.
- Each call does constant work
- Thus runtime of DP-Fib(n) is  $\Theta(n)$  a huge savings



- Formulate the problem recursively.. Write down a formula for the whole problem as a simple combination of answers to smaller subproblems
- Build solutions to your recurrence from the bottom up. Write an algorithm that starts with the base cases of your recurrence and works its way up to the final solution by considering the intermediate subproblems in the correct order.

Note: Dynamic Programs store the results of intermediate subproblems. This is frequently *but not always* done with some type of table. Better way to display this process:

- Place the words one above the other in a table
- Put a gap in the first word for every insertion and a gap in the second word for every deletion
- Columns with two different characters correspond to substitutions
- Then the number of editing steps is just the number of columns that don't contain the same character twice



• The *edit distance* between two words is the minimum number of letter insertions, letter deletions, and letter substitutions required to transform one word into another. For example, the edit distance between FOOD and MONEY is at most four:

 $\underline{F} \texttt{OOD} \ \rightarrow \ \texttt{MO} \underline{\texttt{OD}} \ \rightarrow \ \texttt{MON} \underline{\texttt{D}} \ \rightarrow \ \texttt{MONE} \underline{\texttt{D}} \ \rightarrow \ \texttt{MONEY}$ 

- String Alignment for "FOOD" and "MONEY":
  - F O O D M O N E Y
- It's not too hard to see that we can't do better than four for the edit distance between "Food" and "Money"

Example II

\_\_\_ DP Solution \_\_\_\_

• Unfortunately, it can be more difficult to compute the edit distance exactly. Example:

Α	L	G	Ο	R		Ι		Т	Н	Μ	
Α	L		Т	R	U	Ι	S	Т	Ι	С	

- To develop a DP algorithm for this problem, we first need to find a recursive definition
- Assume we have a m length string A and an n length string B
- Let E(i, j) be the edit distance between the first *i* characters of *A* and the first *j* characters of *B*
- Then what we want to find is E(n,m)



- If we remove the last column in an optimal alignment, the remaining alignment must also be optimal
- Easy to prove by contradiction: Assume there is some better subalignment of all but the last column. Then we can just paste the last column onto this better subalignment to get a better overall alignment.
- Note: The last column can be either: 1) a blank on top aligned with a character on bottom, 2) a character on top aligned with a blank on bottom or 3) a character on top aligned with a character on bottom

- Say we want to compute E(i, j) for some i and j
- Further say that the "Recursion Fairy" can tell us the solution to E(i',j'), for all  $i' \leq i$ ,  $j' \leq j$ , except for i' = i and j' = j
- Q: Can we compute E(i, j) efficiently with help from the our fairy friend?

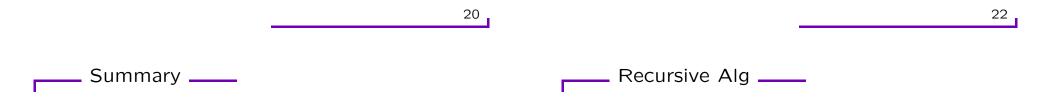
\_\_\_\_ Base Case(s) \_\_\_\_\_

There are three possible cases:

- Insertion: E(i, j) = 1 + E(i 1, j)
- Deletion: E(i, j) = 1 + E(i, j 1)
- Substitution: If  $a_i = b_j$ , E(i, j) = E(i-1, j-1), else E(i, j) = E(i-1, j-1) + 1

It's not too hard to see that:

- E(0,j) = j for all j, since the j characters of B must be aligned with blanks
- Similarly, E(i,0) = i for all i



Let  $I(A[i] \neq B[j]) = 1$  if A[i] and B[j] are different, and 0 if they are the same. Then:

$$E(i,j) = \min \left\{ \begin{array}{l} E(i-1,j) + 1, \\ E(i,j-1) + 1, \\ E(i-1,j-1) + I(A[i] \neq B[j]) \end{array} \right\}$$

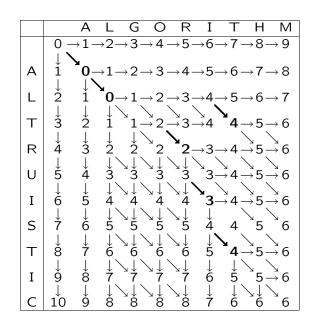
- We now have enough info to directly create a recursive algorithm
- The run time of this recursive algorithm would be given by the following recurrence:

$$T(m,0) = T(0,n) = O(1)$$

T(m,n) = T(m,n-1) + T(m-1,n) + T(n-1,m-1) + O(1)

• Solution:  $T(n,n) = \Theta(1 + \sqrt{2}^n)$ , which is terribly, terribly slow.

- We can build up a  $m \times n$  table which contains all values of E(i,j)
- We start by filling in the base cases for this table: the entries in the 0-th row and 0-th column
- To fill in any other entry, we need to know the values directly above, to the left and above and to the left.
- Thus we can fill in the table in the standard way: left to right and top down to ensure that the entries we need to fill in each cell are always available

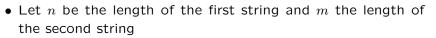


Analysis \_\_\_\_\_

24

Example Table \_\_\_\_\_

- Bold numbers indicate places where characters in the strings are equal
- Arrows represent predecessors that define each entry: horizontal arrow is deletion, vertical is insertion and diagonal is substitution.
- Bold diagonal arrows are "free" substitutions of a letter for itself
- Any path of arrows from the top left to the bottom right corner gives an optimal alignment (there are three paths in this example table, so there are three optimal edit sequences).



- Then there are ⊖(nm) entries in the table, and it takes ⊖(1) time to fill each entry
- This implies that the run time of the algorithm is  $\Theta(nm)$
- Q: Can you find a faster algorithm?